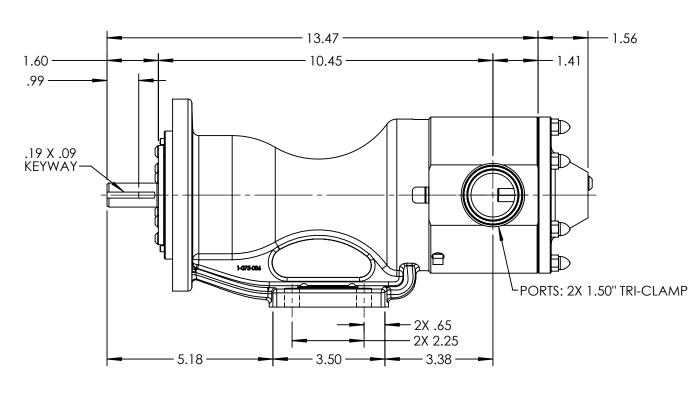
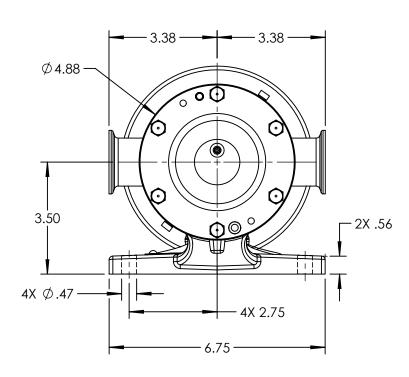
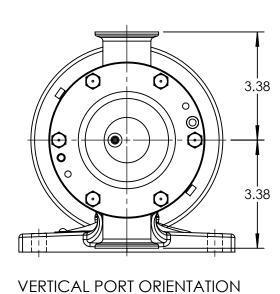


HORIZONTAL PORT ORIENTATION

VERTICAL PORT ORIENTATION







STANDARD MODELS: HL4157B, HL157B

DIMENSIONS ARE I - INCHES - PROJECT: D923 WAS: 05/09/2014 DRAWN 4/10/2014 CHECKED JAD 04/29/2014

NOTES: 1. ALL DIMENSIONS ARE FOR REFERENCE ONLY.

SHEET 1 OF 1 REV. A.0

3D | DWG. NO. HV-3926

05/09/2014